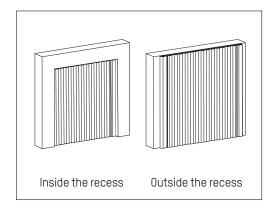
# HOW TO MEASURE MY SMARTBLINDS?

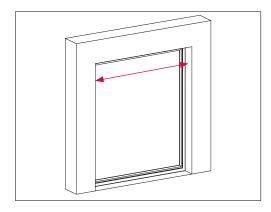
## 1 Decide where and how you want to install the curtain rail



This can be done inside the recess or outside the recess. If you install the curtain rail outside the recess, it is mounted on the wall and will be placed over the window with overlap on both sides.

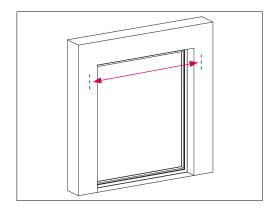


### Measure the width of your window



#### Option A: Inside the recess

Do you want to mount your curtain rail in the window? Measure the width at the top of the window recess. Please note! We supply the curtain rail with a reduction of 1 cm on both sides. Please indicate the exact size of your window recess and we will make sure that the curtain rail fits exactly in between. Please don't do any reductions yourself!



Option B: Outside the recess

Do you want to mount your curtain rail on the window? Then measure the width of the window and add the desired overlap.

### A MORE DETAILED EXPLANATION?

Scan the QR code or visit https://smartbl.in/measuring for the measurement guide and instructional videos.



Order your Smartblinds

## HOW TO MEASURE MY SMARTBLINDS?

Note the sizes of your Smartblinds in the table below

Name window	Mounting inside outside the recess the recess	Width	Curtain and motor position*		Mounting ceiling wall

## Do you still have questions or need advice from our experts?

Get in touch with us! Our experts are happy to give you personal advice in a virtual meeting, where they will tell you everything about measuring your Smartblinds.







For contact, to schedule a virtual meeting or to send photos, go to https://smartbl.in/help or scan the QR code.





<sup>\*\*</sup>Motor side determines side of charging port and pull operation.